

Disclaimer

This presentation has been prepared by JK Tyre & Industries Limited (the "Company" or "JK Tyres") solely for information purposes without any regard to any specific objectives, financial situations or informational needs of any particular person. This presentation may not be copied, distributed or disseminated, directly or indirectly, in any manner. By reviewing this presentation, you agree to be bound by the trailing restrictions regarding the information disclosed in these materials.

This presentation contains statements that constitute forward-looking statements. These statements include descriptions regarding the intent, belief or current expectations of the management with respect to the results of operations and financial condition of the Company. These statements can be recognized by the use of words such as "expects," "plans," "will," "estimates," "projects," or other words of similar meaning. Such forward-looking statements are not guarantees of future performance and involve risks and uncertainties, and actual results may differ from those in such forward-looking statements, as a result of various factors and assumptions which the Company believes to be reasonable in light of its operating experience in recent years. The risks and uncertainties relating to these statements include, but not limited to, risks and uncertainties, regarding fluctuations in earnings, our ability to manage growth, competition, our ability to manage our international operations, government policies, regulations etc. The Company does not undertake any obligation to revise or update any forward-looking statement that may be made from time to time by or on behalf of the Company. Given these risks, uncertainties and other factors, viewers of this presentation are cautioned not to place undue reliance on these forward-looking statements.

No representation, warranty, guarantee or undertaking, express or implied, is or will be made as to, and no reliance should be placed on, the accuracy, completeness, correctness or fairness of the information, estimates, projections and opinions contained in this presentation. Potential investors must make their own assessment of the relevance, accuracy and adequacy of the information contained in this presentation and must make such independent investigation as they may consider necessary or appropriate for such purpose. Such information and opinions are in all events not current after the date of this presentation. Further, past performance is not necessarily indicative of future results. Any opinions expressed in this presentation or the contents of this presentation are subject to change without notice. This presentation should not be construed as legal, tax, investment or any other advice.

None of the Company, any placement agent, promoter or any other persons that may participate in the offering of any securities of the Company shall have any responsibility or liability whatsoever for any loss howsoever arising from this presentation or its contents or otherwise arising in connection therewith.

This presentation and its contents are confidential, and is/are only meant for consumption of its recipient, and should not be distributed, published or reproduced, in whole or part, or disclosed by recipients directly or indirectly to any other person.

This presentation does not constitute or form part of and should not be construed as, directly or indirectly, any offer or invitation or inducement to sell or issue, or any solicitation of any offer to purchase or subscribe for, any securities of the Company by any person in any jurisdiction, including in India, the United States, Australia, Canada or Japan, nor shall it or any part of it or the fact of its distribution form the basis of, or be relied on in connection with, any investment decision or any contract or commitment therefore.

Securities of the Company may not be offered or sold in the United States absent registration or an applicable exemption from registration under the United States Securities Act of 1933, as amended.

This presentation is not a prospectus, a statement in lieu of a prospectus, an offering circular, an advertisement or an offer document under the Companies Act, 2013, the Securities and Exchange Board of India (Issue of Capital and Disclosure Requirements) Regulations, 2009, as amended, or any other applicable law in India, or under any applicable law of any other Country.









Table of Contents

1 JK Group: A Snapshot

2 Indian Tyre Industry Outlook

3 JK Tyre: An Overview

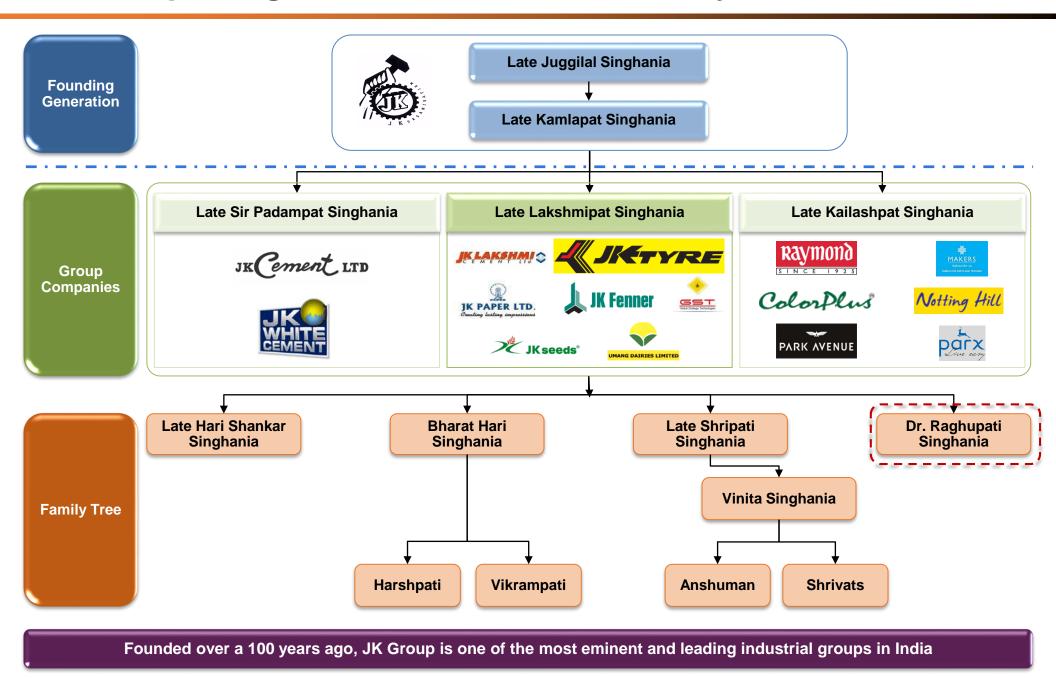
JK Tyre: Future Ready







JK Group – Organization Structure & Family Tree











JK Tyre & Industries: An Overview

JK Group Overview



Leading Cement manufacturer in **Northern India**

Revenue¹ (₹ Crs.) 3289

M Cap² (₹ Crs.)

4845



Pioneered Steel Belted Radial Tyres in India

Revenue¹ (₹ Crs.) 8318

M Cap² (₹ Crs.) 3090



Largest Manufacturer of **Branded Copier Paper** in India

Revenue¹ (₹ Crs.) 2989

UMANG DAIRIES LIMITED

Leading Dairy company

in India

Revenue¹ (₹ Crs.)

M Cap² (₹ Crs.)

M Cap² (₹ Crs.) 1970



JKseeds®

Leading Hybrid Seed Company in India

Revenue¹ (₹ Crs.) 193 M Cap² (₹ Crs.) 425









JK Tyre: Business Overview

- Established tyre business in 1976. JK Tyres is the No. 1 in Truck and Bus Radial (TBR) tyre manufacturer in India with highest market share1
- Global Brands:







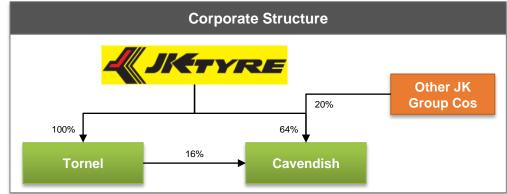
- Ranked as the 22nd largest tyre manufacturing company globally
- Annual capacity of 32mn Tyres with 12 manufacturing plants globally
- Wide range of products with a presence in over 105 countries
- 1st Indian tyre company to have verified Carbon Footprint as per IS-14064
- Among the top 4 energy efficient tyre companies in the world (10.3Gi/Ton)
- One of the world's lowest consumers of water per ton of tyre manufactured (2.8 cu.m/Ton)
- Vast distribution and service network with over 4,000 dealers in India

Notes:

947

156

Based on internal estimates of units sold.



Notes:

- Gross Sales and Operating Income for FY ending March 2017.
- As of 6th Dec 2017

Indian Powerhouse in the Tyre Industry Spreading its Wings Domestically and Internationally

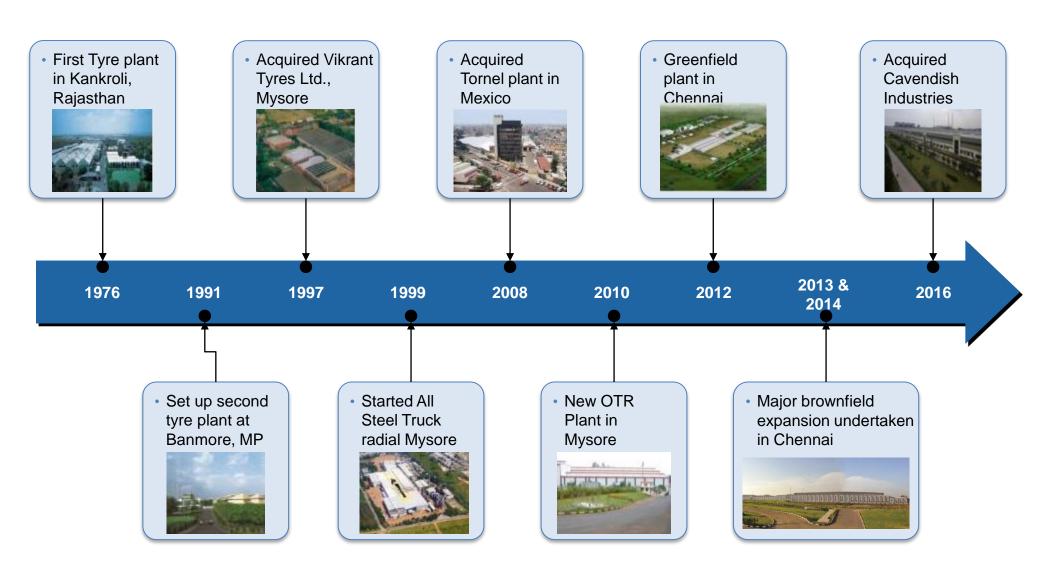








The Journey So Far: Key Milestones



JK Tyres has Maintained a Strong Track Record of Organic and Inorganic Growth over Time









Table of Contents

1 JK Group: A Snapshot

2 Indian Tyre Industry Outlook

3 JK Tyre: An Overview

JK Tyre: Future Ready







Industry Overview

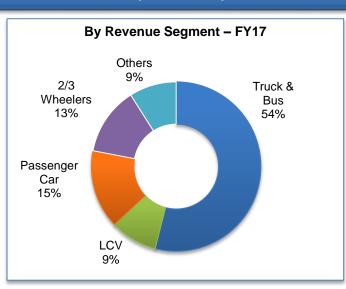
Indian Tyre Industry Overview

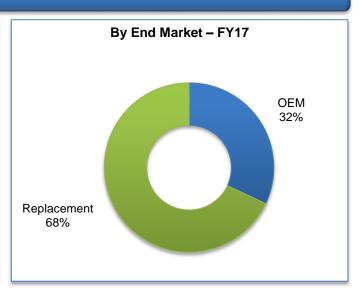
Overview:

- Indian Tyre Industry generates over US\$ 8.0 bn in turnover
- Commercial Tyre segment (Truck/Bus & LCVs) accounts for ~2/3rd (by value) of total tyre market
- Indian exports c. US\$ 1.7 bn to over 100 countries
- Radialisation key driver for growth:

Car Tyres: 98%

Truck Tyres: 47% (OEM: 74%)





Source Industry Reports and SIAM.

Domestic Competitive Landscape

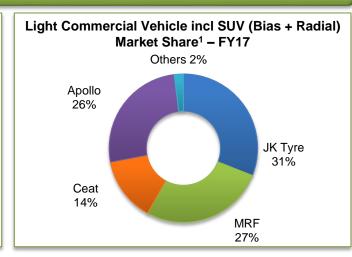
Key Players:

- Indian tyre market comprises of global majors and domestic brands
- Top 5 global tyre players already have a presence in the Indian market
- Top 3 to 4 domestic brands dominate the Indian tyre market



OD YEAR

Truck and Bus Radial (TBR) Market Share¹ – FY17 Others JK Tvre 28% 31% **MRF** Apollo 13% 24% Ceat 4%



Market share date as per internal estimates. Market share based on Units Sold (Sales Nos).





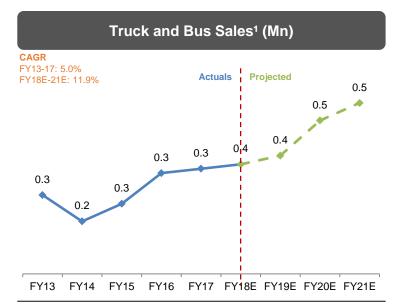


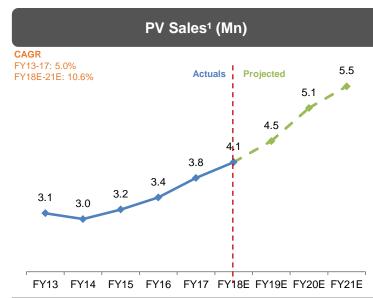


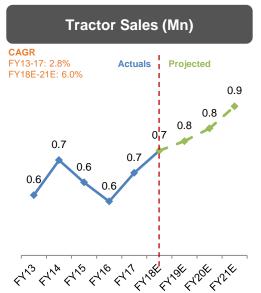
Robust Domestic Demand Across Segments

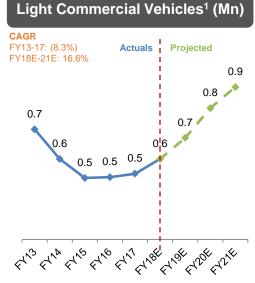
Key Drivers & Trends

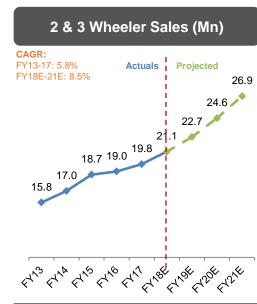
- India has grown and emerged over time as a 'Small Car' hub
- Growing vehicle base a leading factor
- Increasing number of International auto brands now manufactured in India
- Rising disposable income has increased the propensity to purchase personal vehicles
- Government thrust on agriculture and rural development to drive tractor sales
- Better monsoons expected in the current year as well – making it 2 years in a row
- Younger demographics a key factor propelling growth amongst the smaller segments
- Lower and stable fuel prices have increased affordability
- MUV sales increasing at a faster pace due to increasing rural income











Source SIAM

Light Commercial Vehicles (LCV) data also includes Small Commercial Vehicles, a sub-segment of LCV.



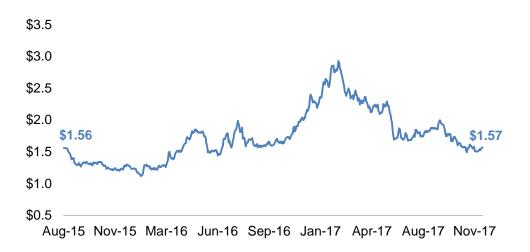




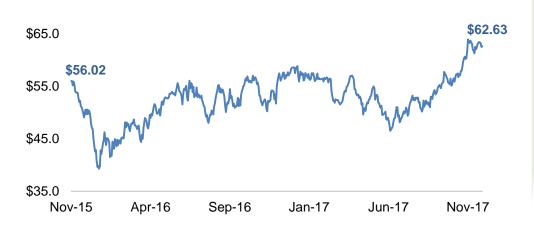


Raw Material Price Trend

Natural Rubber - Price Movement (Last two years)

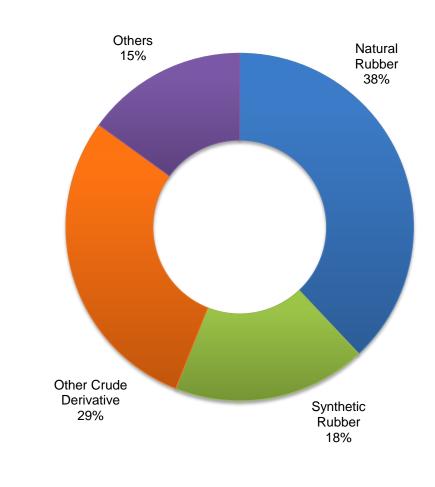


Brent Crude Oil – Price Movement (Last two years) (US\$ / Bbl)



Source Bloomberg., Company

RM Consumption by Value (FY17)

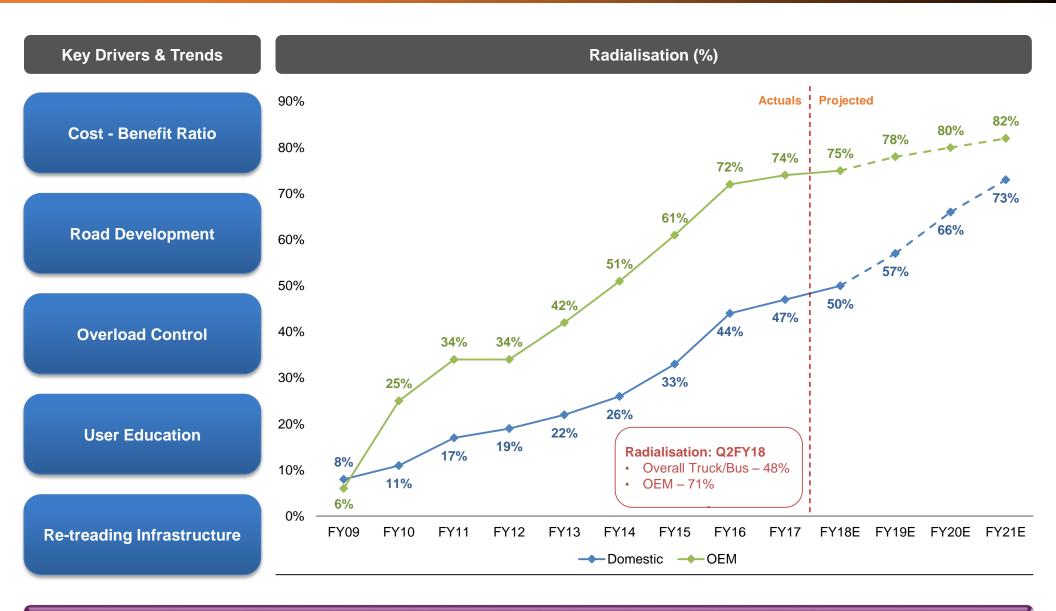








Truck and Bus Radialisation is Gaining Momentum



Radialisation Expected to Drive Future Indian Tyre Industry Growth

Source SIAM and Industry Reports. Financial year ended March 31.









Table of Contents

JK Group: A Snapshot

2 Indian Tyre Industry Outlook

3 JK Tyre: An Overview

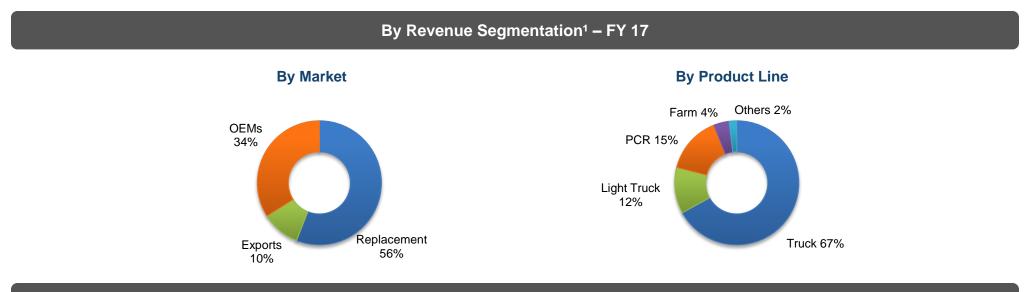
JK Tyre: Future Ready

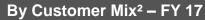


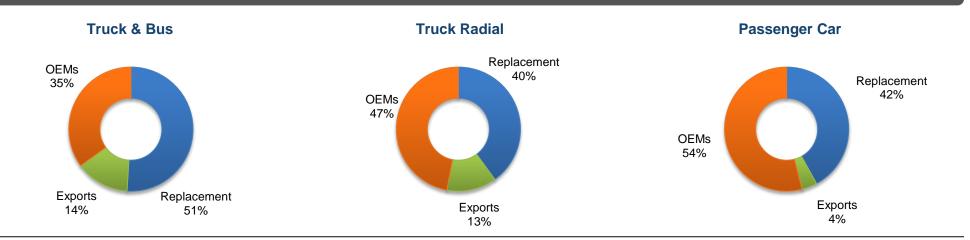




Leading Indian Tyre Manufacturer: Presence Across Product Segments







Gradual Shift Towards Profitable Segments and Radial Tyres

Notes:

- Based on total value.
- Based on total units (nos).



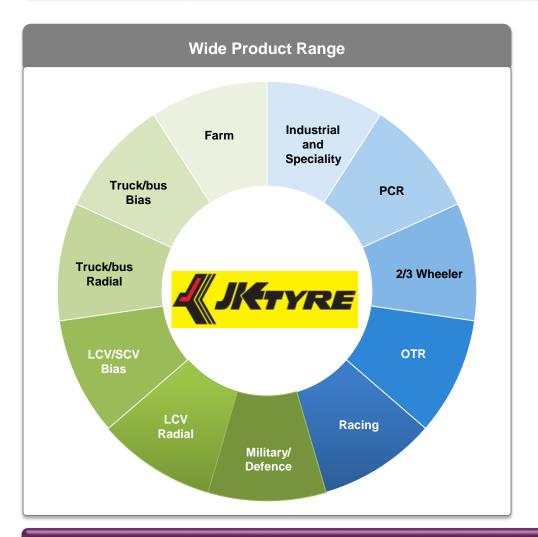






Product Portfolio: Moving in Sync with Radialisation

Truck Radial & Passenger Radial Pose Healthy Growth

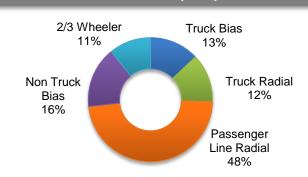


No. of Tyres Sold (Consolidated)

Particulars (Mn)	FY17	FY16	FY15
Truck Bias	2.24	1.77	2.08
Truck Radial	2.21	1.82	1.53
Passenger line Radial	8.30	8.07	7.75
Non Truck Bias ¹	2.75	2.32	2.41
2/3 Wheeler	1.90	-	-
Total	17.40	13.98	13.77

1. Includes LCV, Car, Farm -Bias & OTR Note: FY ending March 31

FY17 Sales (Nos)



Complete Product Basket Catering to a Diverse Set of Customer Requirements









Product Portfolio: Innovative Offerings

Innovation at its Best: Smart Way Tyres Complies with SmartWay® stringent fuel efficiency requirements by US Government **Qualified Sizes** JUH 11R22.5 11R24.5 **Qualified Sizes** JUL2+ 285/75R22.5 285/75R24.5 **Qualified Sizes** JUX 11R22.5

Innovative Products, New Materials for Greener Products & Processes

- Polymers: Reduce rolling resistance to improve fuel efficiency
- Fillers: Development of new grades for better durability and fuel efficiency
- New generation tyre reinforcing cord development for improved tyre handling, retreadability and rolling resistance
- Special clay development, natural fillers and specialty resins to improve durability and traction
- Non fossil fuel based processing aids for improved tyre performance
- Steel Belted Rear Tractor Tyres 1st in India¹ (Puncture Proof)
- Truck Racing Radial Tyres 1st in India¹
- Largest OTR Tyre in India 1st in India¹
- Collapsible Spare Development 1st in India
- Introduced High Value Engineered Products with best-in-class performance in TBB & TBR (Challenger Series)
- Lowest RRC Green Tyres to Indian OEMs

Notes:











Global Manufacturing Footprint

Global Manufacturing and Distribution



Manufacturing Capacity (mn units)					
Category	JK Tyres	Cavendish	Total India	Tornel (Mexico)	Total (India + Mexico)
Truck Bias	1.5	0.7	2.2	0.3	2.6
Truck Radial	2.3	0.7	3.0	-	3.0
Passenger Line Radial	9.9	-	9.9	5.2	15.0
2 / 3 Wheeler	-	6.3	6.3	-	6.3
Others	1.7	0.7	2.4	2.4	4.8
Total	15.4	8.5	23.9	7.9	31.7
Tons Per Day (TPD)	1,026	383	1409	300	1709

Proven History of Manufacturing Expertise and Innovation









R&D and Technology: All Solutions Under One Roof

State of the Art R&D Facility

Technology Leading R&D Centre:

- Advanced facilities of design and technology housed under one roof spread across
 10,000 sq mts of built-in area
- 'HASTERI (Hari Shankar Singhania Elastomer & Tyre Research Institute)': A
 one of its kind State of the Art R&D center, promoted by JK Tyres, recognized by
 Government of India, engaged in basic and applied research on elastomers and
 tyres
- Tech Centre: Product Design, Project Management, Benchmarking and Key Account Management
- Central Test Centre: Enhanced with new high end test capabilities tyre and vehicle mechanics
- Total Investment: c. INR 1,500 mn
- Employs 150 qualified scientists (PHD / M.Tech / B.Tech)





- "Raghupati Singhania Centre of Excellence for Tyre and Vehicle Mechanics":
 - A Joint Venture R&D Center at IIT Madras, Chennai
 - One of the India's leading Academia Industry partnership for Advanced Research
- R&D Expenditure Around 1% of Turnover per annum
- First Tyre Company in India to install Anechoic chamber for noise measurement

First Tyre Company in India to Install Anechoic Chamber for Noise Measurement

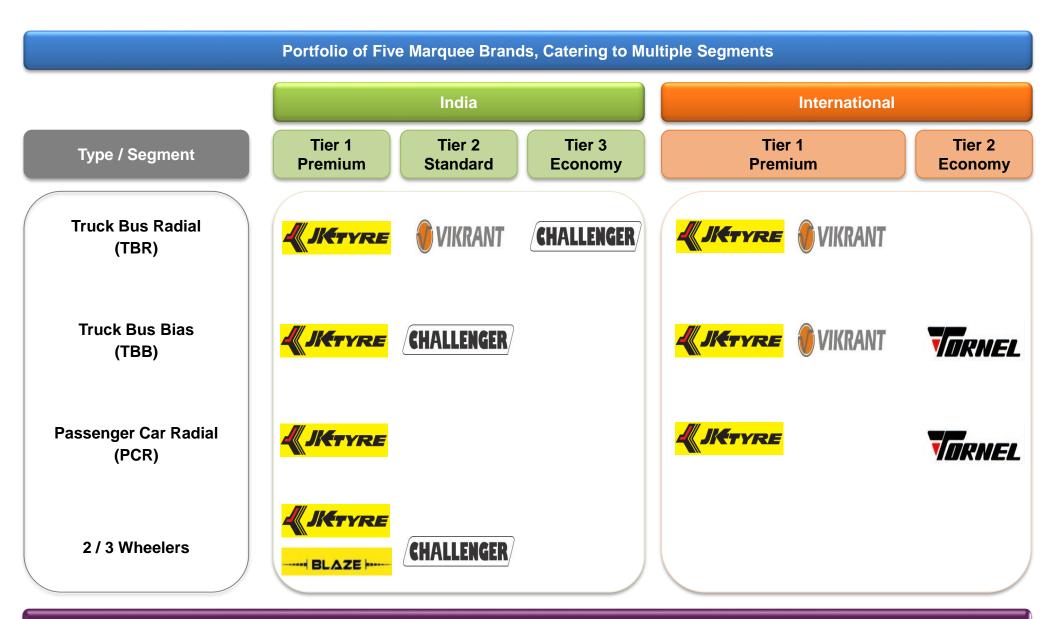








Brand Positioning: Presence Across the Pricing Spectrum



Marquee Brands Providing Higher Visibility Domestically as well as Internationally

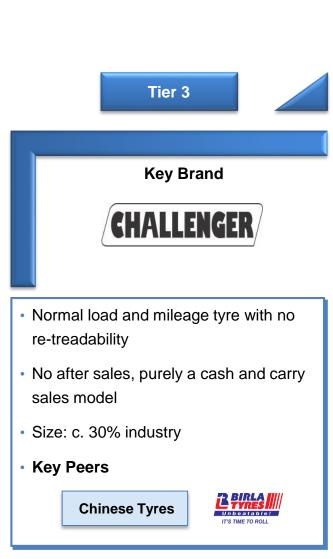








Multiple Brand Strategy: Truck Radial







- Comprehensive after sales support and credit sale
- Size: c. 55% of the industry
- Key Peers









Notes:

Michelin and Bridgestone sell only its Budget Tyres in the Tier 2 segment.





Multi Brand Strategy – Truck Bias





Differentiated Product/ Brand to target distinct end consumers as per their requirements



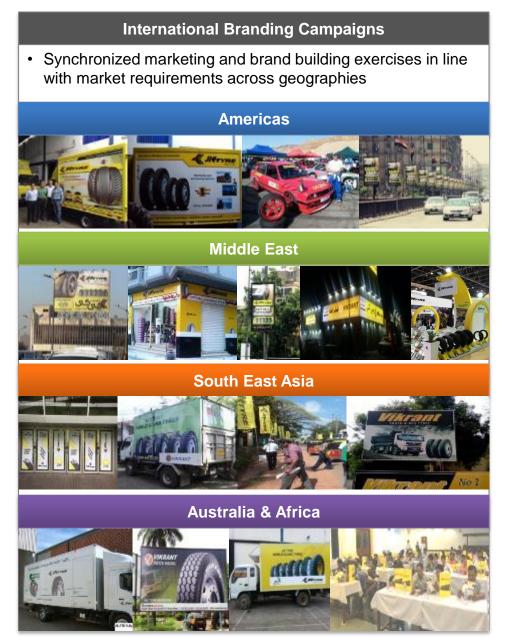






Brand Building & Marketing Activities











Strong OEM Relationships: Industry Leading Partners

















Extensive Distribution Network

Pan-India distribution network of 4,000 dealers & 200 distributors globally

Domestic



- 35 JK Tyre Truck Wheels
- Fully equipped Tyre service centre for enhancing customer experience by offering Total Tyre Solution



- 285 JK Tyre Steel Wheels
- Exclusive Passenger Car Tyre Retailing





35 Xpress Wheels for Small Towns & Semi **Urban Markets**



- Over 1,000 Fleet Management
- Direct Partnership with Fleet Owners



Products sold through over 700 fuel retail outlets of IOCL & HP across the country

328 exclusive 2 wheeler Distributors

International

Replacement channel

250 dealers (including 100 exclusive dealers)

200 Distributors

Mass Merchandise









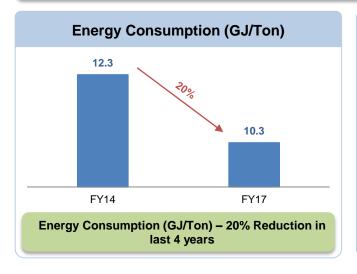


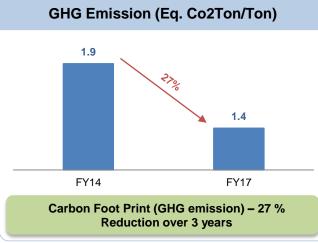


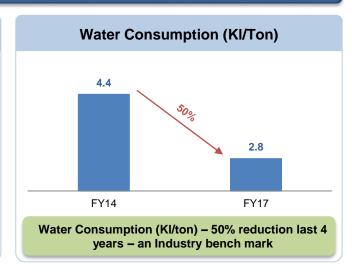


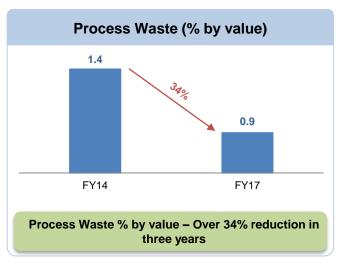
Sustainability Initiatives


Progressing Towards an Environmentally Friendly Ecosystem

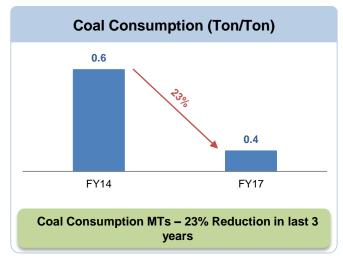












21% of Energy Requirement being met through Renewable Sources in FY17









CSR Initiatives: Inclusive Growth Approach







Skill building trainings, Self Help Groups, agricultural improvement & livestock development









Education

Adult literacy programs in remote villages (over 45,000 beneficiaries) & Mysuru prison (over 4,500), Adoption of ITI's (500 per annum) and schools, road safety awareness;

Lakshmipat Singhania school in Jaykaygram (1,600 Students)

Healthcare & Sanitation

HIV/ AIDS prevention program, Reproductive and child health care program "Parivartan", Health camps & eye camps, toilets construction under Swachh Bharat Mission & Pushphawati Singhania Research Institute

Water **Conservation & Environment**

Construction/de-silting of water tanks (20 tanks desilted benefiting more than 5,000 farmers) & farm ponds (25 ponds excavated), field bunding (over 500 acres completed) and plantation









Financial Overview: Consolidated

Particulars -	₹ Crs.			
	FY 17	FY16	FY 15	FY14
Profit & Loss				
Net Revenue	7755	6922	7401	7670
EBIDTA	1198	1141	948	890
EBITDA Margin	15%	16%	13%	12%
PAT	381	467	330	263
ROE	18.1%	26.7%	24.2%	24.0%
Balance Sheet				
Share Capital	45	45	45	41
Net Worth	2110	1751	1360	1097
Gross Debt	5655	2900	2958	2705
Cash in hand	295	139	191	236
Net Debt	5359	2760	2767	2468
Debt/ Equity	2.7	1.7	2.2	2.5
Market Statistics				
MCAP	2993	1910	2393	734
Enterprise Value (EV)	8352	4670	5160	3203









*	Growth in Q2I	FY18			<u>Standalone</u>
		Over Co	orresponding Qtr.	Over Preceding Qtr.	<u>Basis</u>
✓	Net sales		11%	22%	(value)
✓	Volume		6%	23%	(nos.)
✓	Exports		58%	11%	(value)

Exports grew by 95% in H1FY18 over H1FY17

% Growth In Domestic Market vis -a vs Industry over Previous Quarter

Particulars	JK Tyre	Industry
Truck Radials	32	21
PCR	29	16
Truck Radialisation	58	48









- JK Tyre's growth boosted by:
 - > Higher Off-Take by dealers & OEMs

- > Better demand in passenger segment
 - both 4 wheeler & 2 wheeler

Imposition of Anti dumping duty on Chinese TBRs in Sep'17

<u>Impact</u>

- Increased Volumes & Market Share
- More visibility of premium brands

- Increased volumes of premium 2/3 wheeler tyre 'BLAZE',
 - led by launch of an aggressive marketing & communication campaign

Good performance by JK Tornel









Operating efficiencies achieved:

Particulars	Unit	Apr-Sep'16 (H1)	Apr-Sep'17 (H1)	Oct'17
Renewable Power	% of total power consumed	20.0	41.2	48.1
Water Consumption	Ltrs/Kg	2.99	2.72	2.30
Manpower Productivity	Mandays/Ton	9.7	9.9	9.2
Power Consumption	Kwh/kg	0.899	0.898	0.845
Steam Consumption	Kg/Kg	2.141	2.056	1.990

❖ Network Expansion in FY 2017-18

Particulars	2016-17	Additions	2017-18
Particulars	ars 2016-17 Additions		(Sep'17)
Steel Wheels	230	37	267
Xpress Wheels	11	15	26
Truck Wheels	30	3	33
Retread Centres	12	7	19

JK Tyre (through CIL) gained entry into M/s Bajaj for supply of tyres to their CT 100 & Platina Motor Cycle since Septembe'17









Taximax



Elanzo Touring



Ux Royale



- Specially made for Taxis
- 1Lakh+ km mileage
- Two steel Belts for superior strength

- Excellent ride and handling
- Low Noise
- High Mileage

New Maruti S Cross comes 100% on JK Tyre *UX Royale*









Brand Building





RANGER

Now with White lettering

- Raised White Side wall Letters
- Premium Imagery

Premium Packaging



Full Poly Wrapping



Shrink Wrapping









Recent Accolades

- Dr. Raghupati Singhania, CMD conferred with:
 - * "Excellence in Global Entrepreneurship Award" by Indo-American Chamber of Commerce, North India Council. Award presented by Mr. Patrick O. Santillo, Minister Counselor for Commercial Affairs, US Embassy.

(September 2017)











Table of Contents

1 JK Group: A Snapshot

2 Indian Tyre Industry Outlook

3 JK Tyre: An Overview

4 JK Tyre: Future Ready







Key Management Team



Dr. Raghupati Singhania Chairman & Managing Director



Arun K. Bajoria
Director & President –
International Operations



Missis times Diseases

Whole-time Director



Mr Rajiv Prasad President India Operations



A. K. Kinra Finance Director



V. K. Misra Technical Director



Kumar Joshi Executive Director – JK TORNEL



Dr. R. Mukhopadhyay *Director (R&D)*



A. K. Makkar Manufacturing Director



Sanjiv Saxena VP–Corporate Accounts



H. K. Chopra

Advisor – International

Sourcing & Sales



Vikram Malhotra Marketing Director



Harischandra Prasad K VP(Works) – CAVENDISH









Growth Strategy Going Forward











Acquisition History: Tornel & Cavendish



Acquisition Overview

- Acquired in 2008, well established tyre company in Mexico
- 3 tyre manufacturing plants in Mexico (Azcapotzalco, Tultitlan and Hidalgo) with a combined annual capacity of 7.9 mn tyres
- Wide product range of Passenger Car Radial, Truck Bias, Light Truck Radial, Farm Tyres And Industrial Tyres

Deal Rationale

- Free access to NAFTA and other trade blocks
- Expands JK Tyres global footprint
- Low cost acquisition of additional capacity
- Greater access to North America and emerging Latin America markets, where JK Tyre is already exporting substantial quantities

Turnaround

- · Turnaround of operations in first year of acquisition
- Improved plant efficiencies
- Enhanced market share across all products
- Truck Radial (Outsourced)
- Entered Chrysler, Nissan (Car / Light Truck Radial), John Deere (Farm) & Case New Holland







CAVENDISH

Acquisition Overview

- Acquired in April 2016
- State-of-the-art established tyre plant, earlier part of Kesoram Industries
- Wide product range of TBB / TBR tyres, 2-3W tyres, tractor tyres, and tubes & flaps
- Plant located at Laksar (Haridwar) with annual capacity of 8.5 mn tyres

Deal Rationale

- Acquisition of Laksar plant provided additional TBR and other capacities
- Benefits of excise duty exemption till FY20
- Enabled strategic entry into 2/3 Wheeler Category

Poised for Growth

- Laksar plant an excise benefit zone excise exemption of 10 years (up to 2020)
- Operational turnaround in 1st year of acquisition
- Launched Blaze premium 2/3 wheeler tyre
- Well received and volumes increasing month by month















